






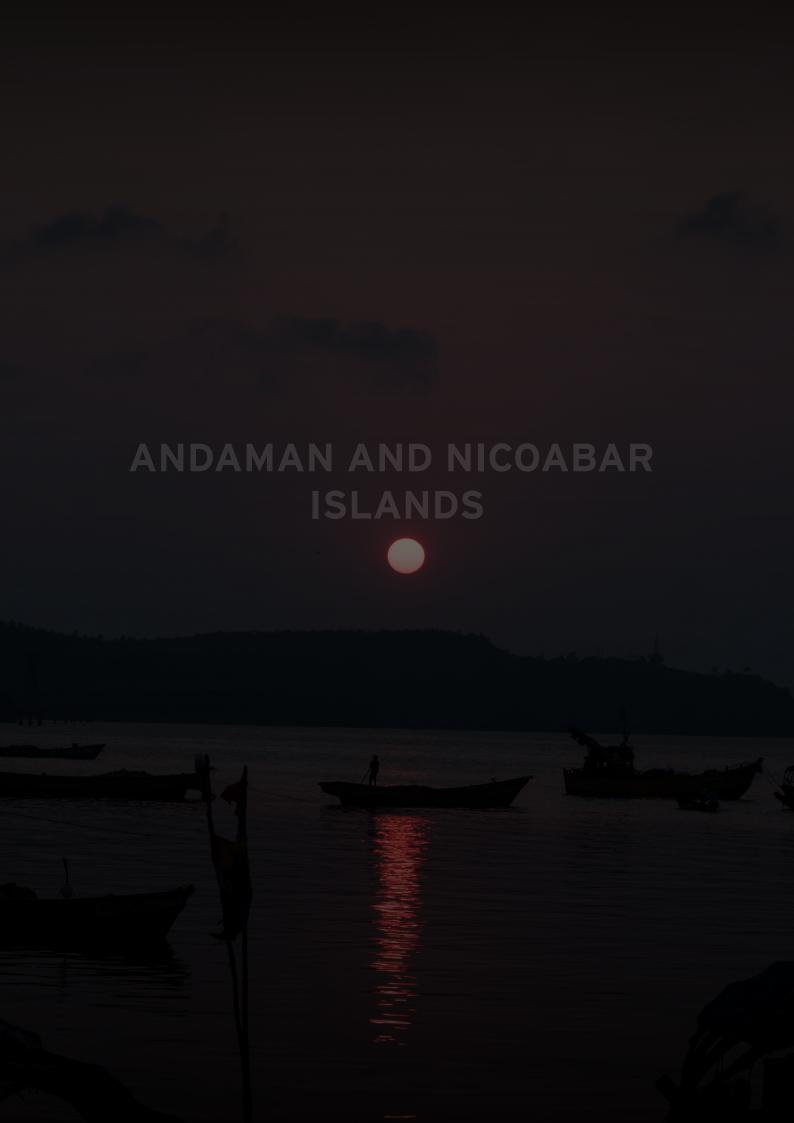




## FOOD PROCESSING

Towards Sustainable Growth Opportunities







## TABLE OF CONTENT

UΙ	Food Processing in India	01-02
02	UT Overview	03-04
03	Advantage	05
04	Local Food System	06-08
05	Production Clusters	09
06	Agricultural Marketing	10
07	Potential Opportunities	11-12
80	Government of India Schemes for Food Processing	13-22
09	UT Government Initiatives & Schemes	23
10	Regulatory Framework	24
11	Major Players	25
12	List of Farmer Producer Organisations	25



### ACRONYMS ———

ABBREVIATION	DEFINITION
ASPIRE	A Scheme for Promotion of Innovation, Rural Industry and Entrepreneurship
APEDA	Agricultural and Processed Food Products Export Development Authority
APC	Agro Processing Cluster
A&N	Andaman & Nicobar Islands
AHIDF	Animal Husbandry Infrastructure Development Fund
ASI	Annual Survey of Industries
CAGR	Compound Annual Growth Rate
CEFPPC	Creation/Expansion of Food Processing & Preservation Capacities
CLCSS	Credit Linked Capital Subsidy Scheme
DIDF	Dairy Processing & Infrastructure Development Fund
DPIIT	Department for Promotion of Industry and Internal Trade
DPR	Detailed Project Report
DRPs	District Resource Persons
EoDB	Ease of Doing Business
e-NAM	electronic National Agriculture Market
EEZ	Exclusive Economic Zone
EOI	Expression of Interest
FPC	Farmer Producer Company
FPOs	Farmer Producer Organisations
FIDF	Fisheries and Aquaculture Infrastructure Development Fund
FAOSTAT	Food and Agriculture Organization Corporate Statistical Database
FSSAI	Food Safety and Standards Authority of India
FTL	Food Testing Laboratory
FDI	Foreign Direct Investment
FME	Formalization of Micro Food Processing Enterprise
F&V	Fruits & Vegetables
GIS	Geographic Information System
GMP	Good Manufacturing Practices
GST	Goods and Services Tax
GSDP	Gross State Domestic Product
GVA	Gross Value Added
HACCP	Hazard Analysis and Critical Control Point
ha	Hectare
HT	High Tension
INR	Indian Rupee
IQF	Individual Quick Freezing
ICD	Inland Container Depot
Km	Kilometre
LLP	Limited Liability Partnership
LEADS	Logistics Ease Across Different States



## ACRONYMS ———

ABBREVIATION	DEFINITION
LT	Low Tension
MW	Mega Watt
MT	Metric Ton
MSEs	Micro and Small Enterprises
MSME	Micro, Small and Medium Enterprises
MoFPI	Ministry of Food Processing Industries
MSDE	Ministry of Skill Development & Entrepreneurship
MIDH	Mission for Integrated Development of Horticulture
NAIFF	National Agriculture Infra Financing Facility
NABARD	National Bank for Agriculture and Rural Development
NDDB	National Dairy Development Board
NOC	No Objection Certificate
NGO	Non-Governmental Organization
ODOP	One District One Product
PMFME	Pradhan Mantri Formalisation of Micro Food Processing Enterprises
PMKVY	Pradhan Mantri Kaushal Vikas Yojana
PMKSY	Pradhan Mantri Kisan Sampada Yojana
PMMSY	Pradhan Mantri Matsya Sampada Yojana
PSL	Priority Sector Lending
PLI	Production Linked Incentive
PLISFPI	Production Linked Incentive Scheme for Food Processing Industry
PLISMBP	Production Linked Incentive scheme for Millet-Based Products
RTC	Ready to Cook
RTE	Ready to Eat
RBI	Reserve Bank of India
SHG	Self-Help Groups
SWC	Single Window Clearance
SMEs	Small and Medium Enterprises
SFAC	Small Farmers' Agri-Business Consortium
SPV	Special Purpose Vehicle
Sq. KM	Square Kilometre
SGST	State Goods and Services Tax
SNA	State Nodal Agency
USD	U.S. Dollar
UT	Union Territory





#### **ABSTRACT**

#### **Establishing Strong Linkages between Industry and Agriculture:**

The food processing sector plays a crucial role in establishing strong linkages between the industry and the agriculture sector. It facilitates collaboration and integration, benefiting both sectors and boosting the overall agricultural value chain.

#### Remarkable Growth in the Indian Food Processing Sector:

The Indian food processing sector has achieved impressive growth, surpassing a 9% average annual growth rate since 2014-15. This indicates its strong potential and contribution to the Indian economy.

#### **Significant Increase in Processed Food Exports:**

India's processed food exports have experienced a significant surge, increasing from USD 4.96 billion in 2014-15 to USD 13.07 billion in 2022-23. This growth showcases the sector's competitiveness and ability to cater to international markets.

#### Agricultural Strength and Development Focus in Andaman & Nicobar Islands:

Andaman & Nicobar Islands has a Gross State Domestic Product (GSDP) of USD 1.18 billion. Andaman & Nicobar Islands is well connected to the global stage, with 23 ports and an international airport facilitating smooth transportation and trade. The close proximity of Andaman & Nicobar Islands to an international maritime trade corridor offers favourable conditions for the container port industry, leading to increased opportunities for economic growth. Moreover, their close proximity to South East Asia enhances the potential for various trade and economic activities, fostering international collaborations and partnerships. Additionally, the islands hold immense potential for the development of the fisheries sector, offering abundant opportunities for expansion and progress in this industry.

#### **Abundant Opportunities in Food Processing Sector:**

The food processing sector in the Andaman & Nicobar Islands offers a range of opportunities, including frozen fish products, ready-to-eat items, and processed fruits and vegetables. It is the largest producer of crops like papaya, pumpkin, spices, and areca nut among the UTs. Additionally, it boasts an annual marine fish stock of over 240,000 tonnes. This region cultivates a diverse range of crops, including bitter gourd, bottle gourd, ladyfinger, and brinjal, which serve as abundant fresh raw materials for the food processing industry. The UT has simplified the process of setting up businesses through the Andaman & Nicobar Islands Single Window Clearance system. The UT is further strengthening its food processing infrastructure through flagship schemes of the Ministry of Food Processing Industries such as Pradhan Mantri - Kisan Sampada Yojana, Pradhan Mantri Formalisation Micro Food Processing Enterprises, and the Production Linked Incentive Scheme.

## 01. FOOD PROCESSING IN INDIA

The food processing sector is a uniquely placed amongst the manufacturing sector due to its backward linkages to the farming activities. A well-developed food processing sector with sufficiently higher level of processing helps in the improving value addition reducing post-harvest losses, promoting crop diversification, ensuring better returns to the farmers, promoting off-farm employment as well as increasing export earnings.

India ranks first in production of pulses & milk, second in vegetable & fruit, wheat & rice and third in cereals and eggs in the World, as per FAOSTAT estimates.<sup>1</sup>

An abundant supply of raw materials, increase in aggregate demand for processed food products and incentives offered by the Government of India has impacted food processing sector positively. The Gross Value Addition (GVA) has increased from INR 1.34 Lakh Crore in 2014-15 to INR 2.37 Lakh Crore in 2020-21 exhibiting an average annual growth rate of 9.3%. The sector constituted as much as 10.54% and 11.57% of GVA in Manufacturing and Agriculture sectors respectively in 2020-21 (at the 2011-12 prices).<sup>2</sup>



India's food and beverages market grew at a CAGR of 6.92% between 2017 - 22.

India's food and beverages market is forecasted to grow at a CAGR of 9.94% from 2022 - 27.

<sup>&</sup>lt;sup>1</sup> Statistics | Food and Agriculture Organization of the United States

<sup>&</sup>lt;sup>2</sup> MoFP

<sup>&</sup>lt;sup>3</sup> Food and Beverages Global Market Briefing 2023 – The Business Research Company, December 2022

¹ Ibid



As per the Annual Survey of Industries (ASI) latest estimates (2019-20), production of, the Food Processing Sector employees nearly 12.2 % of the workforce in the registered factory sector.

The Export of Agri-Food products has increased from US\$ 36.17 in 2014-15 to US\$ 51.05 billion in 2022-23. The Export of Processed-Food products has increased from US\$ 4.96 in 2014-15 to US\$ 13.07 billion in 2022-23. Thus, the share of the processed-food products in overall agri-food products export has increased from 13.70 % in 2014-15 to 25.60 % in 2022-235.



As per an Industrial estimate, Asia Pacific emerged as the dominant region in the global food and beverages market with 41.5% share of the global food and beverages market in 2022. Within the Asia Pacific region, India's food and beverages market was the third largest, followed by China and Japan, in the said period.<sup>7</sup>

<sup>&</sup>lt;sup>5</sup> MoFPI

<sup>6</sup> Ibid

 $<sup>^{7}</sup>$  Food and Beverages Global Market Briefing 2023 – The Business Research Company, December 2022



## 02. UT OVERVIEW

The Andaman & Nicobar Islands, located in the Bay of Bengal, is a group of over 500 picturesque islands that form a Union Territory of India. These islands are divided into two main groups: the Andaman Islands and the Nicobar Islands. The indigenous tribes residing in the Andaman and Nicobar Islands, such as the Jarawa, Sentinelese, Great Nicobarese and Onge, have their distinct cultures, traditions, and languages, adding to the cultural diversity of the region. The Andamans & Nicobar islands are separated by a channel (the Ten Degree Channel) approximately 150 km wide.

**UT** Capital

Port Blair

Geographic Area9

8249 sq. km

Population (Census 2011)<sup>10</sup>

3,80,581

Gross State Domestic Product (GSDP)<sup>11</sup>

**USD 1.18 billion** 

Per Capita Net State Domestic Product12

USD 2654.36 (2021-22)

Total Road Length (March 2019) 13

1809 km



<sup>&</sup>lt;sup>9</sup> Office of Registrar General of India, Ministry of Home Affairs

<sup>10</sup> Ibid

<sup>&</sup>lt;sup>11</sup> RBI Handbook | Gross State Domestic Product | Exchange Rate as on 7th July 2023

<sup>&</sup>lt;sup>12</sup> RBI Handbook | Per Capita Net State Domestic Product | Exchange Rate as on 7th July 2023

<sup>&</sup>lt;sup>13</sup> RBI Handbook | State wise Length of Roads



Available Land<sup>14</sup>

Mixed use -

8.35 ha

Airports

1 International-

Port Blair

Infrastructure<sup>15</sup>

Air Cargo Terminals

**26,863**MT Warehouse Capacity

**2,663**MT Cold Storage Capacity

Installed power<sup>16</sup>

Thermal

92.71 MW

Renewables

35.16 MW

<sup>&</sup>lt;sup>14</sup> India Industrial Land Bank (31.05.2023)

<sup>&</sup>lt;sup>15</sup> DPIIT | LEADS 2022: Logistics Ease Across Different States

<sup>&</sup>lt;sup>16</sup> Central Electricity Authority | Installed Capacity Report (31.03.2023)



## **03. ADVANTAGE**



Well connected with the presence of 23 ports and an international airport



Close proximity to high potential markets in South East Asia<sup>17</sup>



Thriving tourism industry



Enormous potential in development of fisheries.



8 major ports, 15 minor ports, 1 international airport and 3 defence airports<sup>18</sup>



1912 km long coastline, with exclusive economic zone of 6.00 lakh sq. km accounting to 30% of the total EEZ of the Country<sup>19</sup>



Proximity to International Maritime Trade Corridor provides potential for container port industry<sup>20</sup>



Graded as an "Aspirer" within the Union Territory cluster<sup>21</sup> as per the LEADs report 2022.

<sup>&</sup>lt;sup>17</sup> MoFPI

<sup>&</sup>lt;sup>18</sup> India Investment Grid Gati Shakti| Ministry of Commerce and Industry

<sup>&</sup>lt;sup>19</sup> Andaman & Nicobar Administration | Single Window Clearance

<sup>20</sup> ibid

<sup>&</sup>lt;sup>21</sup> DPIIT | LEADS <sup>2022</sup> Logistics Ease Across Different States



### **04. LOCAL FOOD SYSTEM**

#### 4.1 INDIGENOUS PRODUCE


The natural vegetation of Andaman & Nicobar island comprises of tropical rain (evergreen) and littoral and swamp forests. About 2/3 of the Andaman is under native forest and agriculture is confined only to specific areas around habitations, where the dominant crop grown is rice. The whole belt surrounding the islands are biodiversity hotspots.

Plantation crops such as coconut, arecanut, and oil palm are the predominant land crops in the region. They are cultivated either individually or alongside inter-cultivation of pineapple, tapioca, and pepper.

Soils of Andaman & Nicobar are gradients of red loamy soils including marine alluvium-derived soils along the coast.

The total cultivated area under agriculture is 50,000 ha out of which 12,000 ha. are flat land, while the remaining portion is comprised of hilly land.<sup>22</sup>

There is one agro-climatic zone<sup>23</sup> in the Islands, mostly tropical in nature, with an average rainfall of 3000mm annually, favouring the cultivation of a multitude of agricultural crops, vegetables, and fruits around the year.





#### 4.2 KEY PRODUCTION HIGHLIGHTS



**Total cropped area** of over 16,500 ha, with major crops including coconut, paddy, banana and areca nut<sup>24</sup>



Annual marine fish stock of over 240,000 tonnes<sup>25</sup>



**2nd largest** producer of **coconut** in UTs<sup>26</sup>



Largest producer of areca nut in UTs



**2nd largest** producer of **banana** in UTs



Largest producer of papaya in UTs



Largest producer of pumpkin in UTs



**2nd largest** prouder of **bitter gourd** , **bottle gourd**, **ladyfinger and brinjal** in UTs



Largest producer of spices in UTs



<sup>25</sup> ibid

<sup>&</sup>lt;sup>26</sup> Department of Agriculture & Farmers Welfare | Horticulture | State Level | Area and Production of Horticulture crops for 2021-22 (3rd Advance Estimates)



#### KEY PRODUCTION STATISTICS ARE PRESENTED BELOW<sup>27&28</sup>

SPI	CES
ЭГІ	CE3

'0000 metric tonnes

**LIVESTOCK & FISHERIES** 

RED CHILLIES (DRIED)

**TURMERIC** 

**GINGER** 

CINNAMON/ TEJPATA

1.10

0.60

0.25

0.04

MILK

**EGGS** 


**15** '000 tonnes 1362 lakh

**MEAT** 

6 '000 tonnes

FISH

0.40



18.77

**BANANA** 

**SAPOTA** 

1.28

'000 MT

2.66

**PAPAYA** 

MANGO

3.16

**VEGETABLES** 

'000 tonnes

**LADYFINGER** 

5.08

**BITTER GOURD** 

3.01

**BOTTLE GOURD** 

3.26

**PUMPKIN** 

5.82

<sup>27</sup> Department of Agriculture & Farmers Welfare | Horticulture | State Level | Area and Production of Horticulture crops for 2021-22 (3rd Advance Estimates)

RBI | RBI Handbook of Statistics on Indian States



## **05. PRODUCTION CLUSTERS**<sup>20</sup>

The list below showcases the Production Clusters within the State under the Pradhan Mantri Formalisation of Micro Food Processing Enterprises Scheme (PMFME) -



## MARINE & FISH products

South Andaman

### **COCONUT** based products

Nicobar, Middle & North Andaman



## 06. AGRICULTURAL MARKETING

The agricultural marketing infrastructure available in the Andaman & Nicobar islands is as listed in the table below



<sup>&</sup>lt;sup>30</sup> Ministry of Consumer Affairs, Food & Public Distribution | Storage of Food Grains

<sup>&</sup>lt;sup>31</sup> No. of Unified Licenses | National Agriculture Market

<sup>&</sup>lt;sup>32</sup> Food Processing Industries | Ministry of Food Processing Industries

<sup>33</sup> Data of Registered FPOs | Ministry of Agriculture & Farmers Welfare



### **07. POTENTIAL OPPORTUNITIES**

Soils of Andaman & Nicobar are medium to very deep red loamy soils including marine alluvium-derived soils along the coast. This along with humid tropical climate provides the right ecosystem of diversity in crop production. In general, plantation crops (coconut, arecanut, and oilpalm) dominate the land, use with or without the cultivation of pineapple, tapioca and pepper. The UT presents the following potential opportunities in the food processing sector:

#### **COCONUT & ARECA NUT**


The total coconut production in the country is 96.34 '000 MT and the total areca nut production is 11.56 '000 MT.

The UT administration is setting up a Coconut Mission for promotion of value added products based on Coconut

#### Potential avenues are:

- Coconut oil, coconut milk, coconut flour, desiccated coconut, coconut sugar, and coconut-based snacks.
- Virgin Coconut Oil Production
- Areca nut Processing: Areca nut-based products like betel nut candies, mouth fresheners, and supari (chewed betel nut)





#### **FISHERIES**

Total fisheries production for the UT is 40,000 tonnes and estimated annual fishery potential is 1.48 lakh tonnes.

Potential avenues are:

- Canning and curing fish species like tuna and mackerel
- Fish filleting and freezing
- Utilizing by-products of the fishing industry, such as fish waste and offal, can lead to the production of fish meal and fish oil
- Value-added Seafood Products: Smoked fish, fish pickles, fish sausages, and fish snacks
- Quality Control and Certification such as Hazard Analysis and Critical Control Points (HACCP) and Good Manufacturing Practices (GMP), can ensure that the processed seafood meets international standards and opens doors to export opportunities



## 08. GOVERNMENT OF INDIA SCHEMES FOR FOOD PROCESSING

#### 8.1 SCHEMES UNDER MINISTRY OF FOOD PROCESSING INDUSTRIES<sup>34</sup>

Support rendered under the scheme of Ministry of Food Processing Industries, Government of India are mentioned below:

## 8.1.1 PRADHAN MANTRI KISAN SAMPADA YOJANA (PMKSY)

#### **Brief of Scheme**

Given the nature and size of processing units operating in the food processing sector, investment requirements in basic infrastructure and common facilities are enormous. In order to attract private investment to the food processing sector, the Ministry of Food Processing Industries has taken various initiatives through schemes to develop infrastructure, expand processing capacity, and provide other supportive measures for the healthy growth of the industry. To streamline these efforts, all these schemes have been integrated under a comprehensive program called the Pradhan Mantri Kisan Sampada Yojana (PMKSY), which was launched on May 3rd, 2017.

#### PMKSY has the following component schemes.

- Mega Food Parks
- Integrated Cold Chain and Value Addition Infrastructure
- Creation/Expansion of Food Processing & Preservation Capacities (Unit Scheme)
- Infrastructure for Agro-Processing Clusters
- Creation of Backward and Forward Linkages
- **■** Food Safety and Quality Assurance Infrastructure
- Human Resources and Institutions
- Operation Greens

PMKSY is a comprehensive package that aims to establish modern infrastructure with efficient supply chain management, spanning from the farm gate to the retail outlet. This initiative not only provides a significant boost to the growth of the food processing sector in the country but also contributes to better returns for farmers. It is a crucial step towards doubling farmers' income, generating substantial employment opportunities, particularly in rural areas. Additionally, it helps reduce agricultural produce wastage, promotes higher levels of processing, and enhances the export of processed foods.



Initially approved with a budget of INR 6,000 Crore for the period 2016-20, aligned with the 14th Finance Commission cycle, PMKSY's timeline was subsequently extended to FY 2020-21. The Government has now decided to restructure the component schemes for implementation during the 15th Finance Commission, with a total outlay of INR 4,600 crore. This revision includes the provisions for committed liabilities of its component schemes such as Mega Food Park, Creation of Backward & Forward Linkages, and Human Resources and Institution - Skill Development, Promotion Activities and HACCP, as these components have been discontinued in the 15th FC cycle. The component scheme continued during the 15th Finance Commission Cycle for new projects are:

- Integrated Cold Chain and Value Addition Infrastructure (ICC)
- Creation/Expansion of Food Processing & Preservation Capacities (CEFPPC)
- Infrastructure for Agro-Processing Clusters (APC)
- Food Safety and Quality Assurance Infrastructure (FTL)
- Human Resource and Institutions R&D
- Operation Greens

## 8.1.2 PRADHAN MANTRI FORMALISATION OF MICRO FOOD PROCESSING ENTERPRISES SCHEME (PMFME)

#### Introduction

In line with the Aatmanirbhar Bharat Abhiyan initiative, the Ministry of Food Processing Industries (MoFPI) has introduced a nationwide centrally sponsored scheme called the "PM Formalisation of Micro food processing Enterprises (PMFME) Scheme." This scheme aims to provide financial, technical, and business support to establish or upgrade micro food processing enterprises. It was approved by the Union Cabinet on 20th May 2020, and the scheme's guidelines were issued on 19th June 2020. The PMFME Scheme will be implemented over a period of five years, from 2020-21 to 2024-25, with a budget allocation of INR 10,000 Crore. The scheme aims to directly assist two lakh micro food processing units by providing credit-linked subsidies.

#### **Objectives**

Recognizing the significance of unorganized micro food processing enterprises and the obstacles they face; the Ministry of Food Processing Industries (MoFPI) is implementing the scheme by providing a comprehensive package of support and services. The objectives of the scheme are as under:



- Increased access to credit by existing Micro Food Processing entrepreneurs, FPOs, Self Help Groups and Co-operatives.
- Integration with organized supply chain by strengthening branding & marketing
- Support for transition of existing 2,00,000 enterprises into formal framework.
- Increased access to common services like common processing facility, laboratories, storage, packaging, marketing, and incubation services.
- Strengthening of institutions, research, and training in the food processing sector.
- Increased access for the enterprises to professional and technical support.

#### **Provisions under the Scheme**

#### Support for setting up / upgradation of Micro Food Processing Enterprises

- Support for setting up of new micro food processing enterprises and for upgradation of existing micro food processing enterprises are provided under the scheme.
- Organizations such as Individual entrepreneurs/ Proprietorship Firms/ Partnership Firms/ FPOs / NGOs / Cooperatives/ SHGs / Pvt. Ltd. Companies, who have established or propose to establish micro food processing unit, are eligible for financial assistance under the Scheme.
- Credit-linked capital subsidy @35% of the eligible project cost, maximum ceiling INR 10 lakhs per unit. Eligible project cost comprises cost of plant and machinery and technical civil work, but excludes cost of land/ rental or lease work shed. However, technical civil work should not be more than 30% of the eligible project cost.
- Beneficiary contribution minimum of 10% of the project cost, balance loan from Bank.
- Applicant/Enterprise is eligible for bank loan under the Scheme, even if he has availed bank loan in other Subsidy Linked Schemes of Government. Applicant is also eligible for Interest Subvention and Top Up convergence with other relevant Government Sponsored Schemes. Lending Banks may consider sanctioning need based working capital limit to the beneficiaries, as admissible. However, no subsidy is provided on the working capital.



#### Support for setting up of common infrastructure Facilities

- Organisations such as Farmer Producer Organisations (FPOs)/ Farmer Producer companies (FPCs)/ Cooperatives/Self Help groups (SHGs) and its Federation/Govt. agencies, who have established or propose to establish food processing line along with common infrastructure/value chain/incubation centres are eligible for financial assistance under this component of the Scheme.
- Credit-linked capital subsidy @35% of the eligible project cost, maximum ceiling INR 3 Crore per unit would be provided. Eligible project cost comprises cost of plant and machinery and technical civil work but excludes cost of land/rental or lease work shed. However, technical civil work should not be more than 30% of the eligible project cost.
- Total eligible project cost should not exceed INR 10 Crore. There will be no pre condition of minimum turnover and experience of the applicant organization.
- The applicant organization's contribution should be minimum of 10% of the project cost with balance required funds being loan from Bank. Before applying on the portal, the applicant organization is also required to submit in-principal approval from the lending bank for the loan envisaged in the means of finance of the project.
- Assistance of INR 50,000/- per case is provided to the applicant organisation for preparation of Detailed project report.

#### Support to Self-Help Groups (SHGs)

- Seed capital @ INR 40,000/- per member of SHG for working capital and purchase of small tools
- Seed capital to be given as grant to the SHG Federations which should provide as a loan to the members of SHGs

#### Branding and Marketing Support

- Grant upto 50% for Branding and Marketing support to groups of FPOs/ SHGs/ Cooperatives or an SPV of micro food processing enterprises. It is to be provided for ODOP product at the State or regional level.
- Developing a common brand and packaging including standardization and common packaging for branding.
- Marketing tie-up with national and regional retail chains and state level institutions; and Quality control to ensure product quality meets required standards.
- Support to the said activity under provisions of marketing and branding could also bring competitive price realisation according to the targeted market and customer base.



#### **Capacity Building**

The capacity development aspect of the Scheme encompasses a wide range of initiatives aimed at empowering institutions, individuals, and groups. Training plays a pivotal role within this component. The Scheme aims to provide training to various stakeholders, including trainers such as Master Trainers and District Level Trainers, as well as District Resource Persons. Additionally, both existing and new food processing entrepreneurs, along with members of different groups such as Self-Help Groups (SHGs), Farmer Producer Organizations (FPOs), and Cooperatives, engaged in food processing activities, will receive training through the Food Processing Entrepreneurship Development Program. District Resource Persons (DRPs) are appointed by State Nodal Agencies (SNAs) to provide ongoing support to beneficiaries, including assistance with application filing, preparation of Detailed Project Reports (DPR), and guidance for formalization and operationalization processes.

## 8.1.3 PRODUCTION LINKED INCENTIVE SCHEME FOR FOOD PROCESSING INDUSTRY (PLISFPI)

The food processing industry in India includes manufacturing enterprises at all scales, ranging from micro to large industries. India possesses a competitive advantage due to its abundant resources, a sizable domestic market, and opportunities for promoting value-added products. To unlock the full potential of this sector, Indian companies need to enhance their competitive strength compared to global counterparts in terms of output scale, productivity, value addition, and their integration into the global value chain.

The Central Sector Scheme known as the Production Linked Incentive Scheme for Food Processing Industry (PLISFPI) aims to support the establishment of global food manufacturing champions in line with India's abundant natural resources. It also aims to promote Indian food product brands in international markets. The scheme has a budget allocation of INR 10,900 crore. The PLISFPI has been developed based on the Production Linked Incentive scheme of NITI Aayog under the "Aatma Nirbhar Bharat Abhiyaan for Enhancing India's Manufacturing Capabilities and Enhancing Exports." The scheme will be implemented over a period of six years, from 2021-22 to 2026-27.

The objectives of the scheme are to provide support to food manufacturing entities that meet the specified minimum sales criteria and are willing to make the required minimum investment for expanding their processing capacity. The scheme also aims to offer branding support for promoting Indian brands in international markets, with the intention of incentivizing the development of strong Indian food product brands. The scheme seeks to not only facilitate the establishment of global food manufacturing champions but also to enhance the presence and acceptance of selected Indian food product brands in international markets. In addition, the scheme aims to generate more employment opportunities in non-farm sectors, ensure better prices for agricultural produce, and increase income for farmers.



The first component of the Scheme focuses on providing incentives for the manufacturing of four primary food product segments, namely Ready to Cook/ Ready to Eat (RTC/RTE) foods, including products based on millets, processed fruits & vegetables, marine products, and mozzarella cheese. The second component is dedicated to the production of innovative and organic products by Small and Medium Enterprises (SMEs) in these four segments. This includes products such as free-range eggs, poultry meat, and egg products. The third component is centered around offering support for branding and marketing activities overseas. This aims to encourage the development of strong Indian brands through in-store branding, renting of shelf space, and marketing initiatives.

An additional element pertaining to Millet Based Products was incorporated into the scheme. This inclusion aimed to promote the utilization of millets in Ready to Cook/Ready to Eat (RTC/RTE) products and provide incentives for their value addition and sale in both domestic and export markets under the PLI Scheme. The millet-based products with over 15% millet content by weight/volume are covered under this component.

#### Approved Applications under PLISFPI Scheme

SCHEME	SEGMENT	NO. OF APPROVALS	TOTAL
CATEGORY 1	RTE/RTC Fruits & Vegetables Marine Mozzarella Cheese	12 29 11 4	56
CATEGORY 2	Innovative Organic	2 14	16
CATEGORY 3	B&M	78	78
PLISMBP	Large Entities MSME	8 22	30

Achievements of MoFPI schemes in Andaman & Nicobar (as on date: 31.05.2023)35

## PRADHAN MANTRI FORMALIZATION OF MICRO FOOD PROCESSING ENTERPRISE SCHEME (PMFME)

SCHEME NAME	NO. OF PROJECTS APPROVED
MICRO ENTERPRISES APPROVED UNDER FME (Formalisation of Micro Food Processing Enterprises Scheme)	11 (as on 07-06-2023)
Incubation Centres	2

<sup>35</sup> Ministry of Food Processing Industries



#### 8.2 SCHEMES BY ALLIED MINISTRIES

Support rendered under various schemes of Allied Ministries of the Government of India is mentioned below:

## 1

#### Mission for Integrated Development of Horticulture (MIDH) Scheme<sup>36</sup>

A centrally sponsored scheme under the Ministry of Agriculture and Farmers Welfare for the holistic growth of the horticulture sector covering fruits, vegetables, root & tuber crops, mushrooms, spices, flowers, aromatic plants, coconut, cashew, cocoa, and bamboo. Under MIDH, financial assistance is provided for following major interventions/activities:

- Setting up of nurseries, tissue culture units for production of quality seed and planting material;
- Area expansion i.e. Establishment of new orchards and gardens for fruits, vegetables, and flowers;
- Rejuvenation of unproductive, old, and senile orchards;
- Protected cultivation, i.e. poly-house, green-house, etc, to improve the productivity & grow off season high value vegetables and flowers;
- Organic farming and certification;
- Creation of water resources structures and watershed management;
- Bee-keeping for pollination;
- Horticulture Mechanization;
- Creation of Post Harvest Management and Marketing infrastructure.

## 2

#### National Agriculture Infra Financing Facility (NAIFF) Scheme<sup>37</sup>

The National Agriculture Infra Financing Facility (NAIFF) is an online single window facility under the aegis of the Department of Agriculture & Farmers Welfare. The objective of the initiative is to provide impetus for development of farm gate & aggregation point, affordable and financially viable Post Harvest Management infrastructure, with a financing facility worth INR 1,00,000 Crores, by converging all schemes of central & State governments.

## 3

#### Fisheries and Aquaculture Development Infrastructure Fund (FIDF)<sup>38</sup>

Government of India has created a dedicated fund, FIDF, implemented by the National Fisheries Development Board with a total fund outlay of INR 7522.48 crore (US\$ 940.31 Million). Under FIDF, creation of fisheries infrastructure facilities both in marine and inland fisheries sectors are augmented, including fishing harbours, fish landing centres, construction of ice plants, cold storage, transport facilities etc.

<sup>&</sup>lt;sup>36</sup> Mission for Integrated Development of Horticulture (MIDH)

<sup>37</sup> National Agriculture Infra Financing Facility

<sup>38</sup> Department Of Fisheries



4

#### Pradhan Mantri Matsya Sampada Yojana (PMMSY) Scheme<sup>39</sup>

Pradhan Mantri Matsya Sampada Yojana (PMMSY) is a flagship scheme under the Department of Fisheries, Ministry of Fisheries, Animal Husbandry and Dairying to facilitate the Blue Revolution, promoting sustainable and accountable growth in the fisheries industry in India, an approximate investment of INR 20050 crores (US\$ 2.51 Billion) has been allocated. This investment aims to ensure comprehensive development of the fisheries sector, while also prioritizing the well-being of fishers. Supporting activities under PMMSY:

- Enhancement of Production and Productivity
- Infrastructure and Post-harvest management
- Fisheries management & Regulatory framework

5

#### Animal Husbandry Infrastructure Development Fund (AHIDF)40

The Department of Animal Husbandry and Dairying is implementing the Animal Husbandry Infrastructure Development Fund (AHIDF) scheme with an outlay of INR 15000 crore (US\$ 1.88 Billion) under the Atma Nirbhar Bharat Abhiyan stimulus package. The objective of the scheme is to help increase milk and meat processing capacity and product diversification in the country.



#### Dairy Processing & Infrastructure Development Fund (DIDF)41

DIDF is implemented with a total outlay of INR. 11,184 crores with National Bank for Agriculture and Rural Development (NABARD), comprising a corpus fund of INR 8004 crores have been set up for the creation of dairy processing infrastructure. The objective is to provide subsidized loans @6.5% to capital-stressed milk cooperatives for replacing their decades-old chilling and processing plants and addition of value-added product plants. The National Dairy Development Board (NDDB) is the implementing agency of the fund.

7

## Agriculture Export Promotion Plan Scheme of APEDA (Agricultural and Processed food Products Export Development Authority)<sup>42</sup>

The Agriculture Export Promotion Plan Scheme of APEDA supports the development and promotion of export of products like, Fruits, vegetables and their products, Meat and meat products, Poultry and poultry products, Dairy products, Confectionary, biscuits, and bakery products, etc. The scheme is designed to boost agricultural product exports, offers support to exporters by addressing challenges in the industry. It accomplishes this by understanding exporter difficulties, providing necessary assistance to overcome obstacles, and offering financial aid in areas such as export infrastructure development, quality enhancement, and market expansion. The scheme focuses on three broad components viz,

- Infrastructure Development
- Market Development
- Product Quality Development

8

## Credit Linked Capital Subsidy Scheme (CLCSS) of Ministry of MSME (Ministry of Micro, Small and Medium Enterprises)<sup>43</sup>

The objective of the CLCSS Scheme is to facilitate technology up-gradation in MSEs by providing interest subsidy on upgrade of plant & machinery with state-of-the-art technology. The scheme provides an upfront capital subsidy of 15% (on institutional finance of upto INR 1 crore availed by them) for induction of well-established and improved technology.

43 Credit Linked Capital Subsidy Scheme for Technology Upgradation | Ministry of Micro, Small & Medium Enterprises Credit Linked Capital Subsidy Scheme

<sup>&</sup>lt;sup>39</sup> Pradhan Mantri Matsya Sampada Yojana

<sup>&</sup>lt;sup>40</sup> Animal Husbandry Infrastructure Development Fund (AHIDF)| Department of Animal Husbandry and Dairy

<sup>&</sup>lt;sup>41</sup> Dairy processing & Infrastructure Development Fund (DIDF)| Department of Animal Husbandry and Dairy

<sup>&</sup>lt;sup>42</sup> Agriculture And Processed Foods Export Promotion Scheme of APEDA for the 15th Finance Commission Cycle (2021-22 To 2025-26)



#### Venture Capital Assistance Scheme of SFAC (Small Farmers' Agri-Business Consortium)44


Venture Capital Assistance is financial support in the form of an interest-free loan provided by SFAC (Small Farmers' Agri-Business Consortium) to qualifying projects to meet the shortfall in the capital requirement for the implementation of the project.

#### A Scheme for Promotion of Innovation, Rural Industry and Entrepreneurship (ASPIRE)<sup>45</sup>

ASPIRE- A scheme for promotion of Innovation, Rural Industry and Entrepreneurship, is being implemented by the Ministry of Micro, Small & Medium enterprises (MSME). The objective of the scheme is to set up a network of technology centres and to set up incubation centers to accelerate entrepreneurship and to promote startups for innovation in the agro-industry. The scheme also envisages programmes to facilitate Forward and Backward linkages with multiple value chain of manufacturing and service delivery will also be put in place

#### Pradhan Mantri Kaushal Vikas Yojana (PMKVY)<sup>46</sup>

PMKVY is the flagship scheme of the Ministry of Skill Development & Entrepreneurship (MSDE), implemented by National Skill Development Corporation. The objective of the PMKVY scheme is to encourage and promote skill development in the country by providing free short-duration skill training and incentivizing this by providing monetary rewards to youth for skill certification. The overall idea was to boost the employability of youth corresponding to the industrial demand. The scheme can be leveraged for skill development in the food processing sector



<sup>is</sup> A Scheme For Promotion O<mark>f Innovation, Rural Industries & Entreprene</mark>urship (ASPIRE)| Ministry of Micro, Small & Medium Enterprises

46 Pradhan Mantri Koshal Vikas Yojana | Ministry of Skill Development & Entrepreneurship



8.3

#### **GOVERNMENT OF INDIA INCENTIVES FOR THE FOOD PROCESSING SECTOR**

#### Income tax incentive to the Food Processing sector<sup>47</sup>

- 100% deduction on profits and gains for new Food Processing Units for the initial 5 assessment years and 25% (30% for companies) for the next 5 years.
- 100% deduction on the expenditure on capital invested for setting up and operating Cold Chain and Warehouse Storage facilities for agricultural produce.



#### Agro-Processing included in Priority Sector Lending

- Loans for food and agro-processing up to an aggregate sanction limit of INR 100 crore per borrower classified under agricultural activity for Priority Sector Lending (PSL) RBI Master Directions dated 4th September, 2020.
- Loans to MSMEs engaged in "food and agro-processing" are eligible for classification under Priority Sector Lending (PSL).



#### 100% FDI permitted

- 100% FDI permitted under automatic route in manufacturing of food products since 2016-17.
- 100% FDI allowed through government-approval route for retail trading, including through e-commerce, in respect of food products manufactured/ produced in India since 2016-17.



#### **Automatic Route**

Under the Automatic Route, the non-resident investor or the Indian company does not require any approval from the Government of India for the investment.

#### **Government Route**

Under the Government Route, prior to investment, approval from the Government of India is required. Proposals for foreign direct investment under Government route, are considered by respective Administrative Ministry/ Department.



## O9. UT GOVERNMENT INITIATIVES AND SCHEMES

The UT Government has undertaken several reforms to offer an enabling and investor-friendly business climate for investors keen on setting up business in the UT. Some of the key EoDB initiatives by the UT include-

#### 'Andaman & Nicobar Islands Single Window Clearance'




One-stop portal for investors to digitally access all state-related business approvals and apply for them as per their business requirements. The portal is designed to assist investors in a transparent, time-bound and hassle-free manner.

There is an online system to provide information regarding all approvals required by the industries to set up their businesses<sup>49</sup>.



#### Industrial Land Bank Portal:

A GIS-based portal serving as a one-stop repository of all infrastructure-related information such as connectivity, infra, natural resources and terrain, plot-level information on vacant plots and contact details.





## Andaman & Nicobar Islands Start-up Policy 2018:

Government of A&N has launched the Start Up Policy with the objective of the state is to, "emerge as one of the leading 'Start-up Hubs' in India through strategic partnerships, conducive ecosystem, investment, and policy interventions".



## 10. REGULATORY FRAMEWORK: REGISTRATION/NOCS/ LICENSES

Table below represents the indicative information regarding Regulatory Mechanism available in the union territory.

### **Pre-Establishment Approvals**

S.No	Name of Service	Authority/ Agency/ Office/ Department officer granting approval
1.	Building Plan Approval	Andaman Public Works Department
2.	Consent to Establish under Pollution Acts	Andaman & Nicobar Pollution Control Committee
3.	Registration of GST	UTGST Facilitation Centre
4.	Temporary Water Connection	Departments under UT administration
5.	Fire Layout Approval	Andaman & Nicobar Fire Department
6.	Electric Connection (Temporary)	Electricity Department

### **Post-Operational Approvals**

7.	Building Plan -Completion Certificate/NOC	Andaman Public Works Department
8.	Permanent Water Connection	Andaman Public Works Department
9.	NOC-Fire Department	Andaman & Nicobar Fire Department
10.	Electric Power Connection LT/HT	Electricity Department
11.	Permission for Engaging Contractor for Labour	Labour Department
12.	Registration under Factories Act/Shops & Establishment Act and other Labour Acts.	Labour Department



# 11. MAJOR PLAYERS IN FOOD PROCESSING AND ALLIED SECTORS

BENEFICIARIES UNDER INTEGRATED COLD CHAIN AND VALUE ADDITION INFRASTRUCTURE SCHEME, UNDER PMKSY SCHEME OF MOFPI, GOVERNMENT OF INDIA (OPERATIONAL UNITS)

NAME OF THE FIRM

**LOCATION** 

Andaman Cold Chain

Port Blair

## 12. LIST OF FARMER PRODUCER ORGANISATIONS

1 Farmer Producer Organisation (FPO) is present in the UT. The overall details of FPOs in the UT are available at APEDA Farmer Connect FPO Directory.

NAME OF THE FIRM	ADDRESS / CONTACT	COMMODITY
Island Organic Producer Co Ltd.	No.7 Niketan Colony, Lambaline, South Andaman, A&N Islands, 744103	Vegetables, Coconut, Ginger, Fruits, Turmeric, Clove, Spices, Plantation, Food Grains, Black Pepper, Cinnamon, Rice, Cash crops





### **DISCLAIMER**

Without limiting the rights under the copyright reserved, this publication or any part of it may not be translated, reproduced, stored, transmitted in any form (electronic, mechanical, photocopying, audio recording or otherwise) or circulated in any binding or cover other than the cover in which it is currently published, without the prior written permission of Ministry of Food Processing Industries, Govternment of India.

All information, ideas, views, opinions, estimates, advice, suggestions, and recommendations (hereinafter 'content') in this publication should not be understood as professional advice in any manner or interpreted as policies, objectives, opinions, or suggestions of MoFPI. Readers are advised to use their discretion and seek professional advice before taking any action or decision, based on the contents of this publication. The content in this publication has been obtained or derived from various sources. MoFPI does not assume any responsibility and disclaims any liability for any loss or damages caused due to any reason whatsoever, towards any person (natural or legal) who uses this publication.

This publication cannot be sold for consideration, within or outside India, without express written permission of MoFPI. Violation of this condition of sale will lead to criminal and civil prosecution.

Copyright © Ministry of Food Processing Industries, Government of India. All right reserved



Published by

**Economic Division** 

Ministry of Food Processing Industries, Government of India

Panchsheel Bhawan, New Delhi – 110049



eco-division@mofpi.gov.in



+91 11- 26491810



mofpi.gov.in worldfoodindia.gov.in

Knowledge Partner - Ernst and Young

